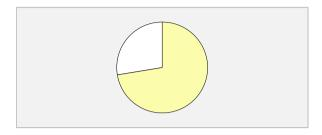
### QDP Example School

## **Example Pupil Survey - 2019**

This report includes respondents from All Respondents



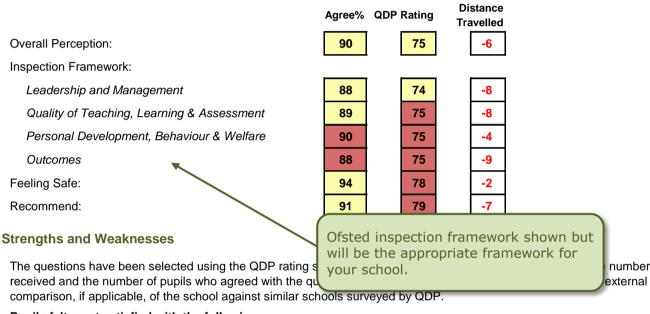


QDP Example School surveyed 145 pupils of whom 105 replied. This represents a return rate of 72% which is poor for this type of survey.

# Example 3 of 4: Summary Report

## **Results Summary**

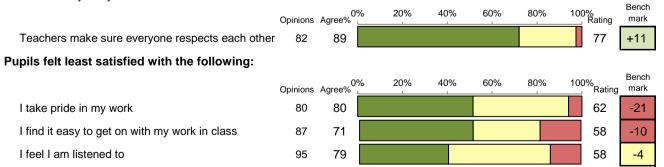
The table below shows a summary of the results of the survey. They are given in terms of an agree percentage, a QDP rating and a distance travelled.



#### Pupils felt most satisfied with the following:

	Opinions	Agree%	%	20%	40%	60%	80%	100% Ratin	Bench g mark
I feel very safe and secure at school	103	98						88	=
School provs good range of additional activities	97	94						83	+10
My teacher treats everyone fairly and with respect	94	93						82	+7

Deals with unkind comments & behaviour well' was the greatest strength when compared externally against similar schools surveyed by QDP:



'Know what I need to do to improve my work' was the greatest weakness when compared externally against similar schools surveyed by QDP:



# QDP Example School

# **Example Pupil Survey - 2019**

This report includes respondents from All Respondents



#### **Improvements and Concerns**

The comparisons in this section are made using the QDP rating score and are against Pupil Feedback - Pupil Survey - June 2017.

#### Pupils felt most improvements were made in the following areas:

